1800K-5000K CCT Adjustable LED Tape Light





Fixture Type:
Catalog Number:
Project:
Location:

PRODUCT DESCRIPTION

Architectural grade white tape light that delivers precise color consistency and brightness throughout the strip. With a high lumen output, choose a color temperature anywhere from 1800K to 5000K for a unique and custom lighting effect. Its 10mm size allows it to be used variety of channels for a wide range of applications.

FEATURES

- Tune to desired CCT and intensity from 1800K to 5000K with DMX/RDM mobile app, and WAC wallstation
- Ultra thin 1/8" profile
- May be cut and easily reconnected every 4"
- 90' max run of 20 AWG wire between DMX LED controller and beginning of the tape with shielded data cable
- · Strong adhesive bonding with 3M VHB adhesive
- Gold plated connector protects from corrosion, heat and ensures a reliable connection

SPECIFICATIONS

Construction: Flexible strip light

Cutting Interval: 4"

Input: 24VDC

Lumens: Up to 328 lm/ft

Control: Through CTR-WDMX-3CH Wireless DMX Controller

Dimming: Through wall controller: LED-WCT-WT, and WAC mobile

app

CRI: 90+

McAdams Steps: 3

Color Temp: 1800K - 5000K **Rated Life:** 50,000 hours

Operating Temp: -4°F to 104°F (-20°C to 40°C)

Standard: UL & cUL listed, Damp Location listed, Title 24 Compliant

TAPE SELECTIONS

System	Max Lumens	Max Run	Power	Leng	ıth (in	feet)		Color Temp	Finish	
T24-TW3	328	16 ft	6 W/ft	01	05	10	15	1850 1800K - 5000K	wt	White

Example: T24-TW3-15-1850WT

DEC 2022

1800K-5000K CCT Adjustable LED Tape Light



	MODEL	First-I.			
	MODEL	Finish			
	T24-MM-WT	White	Tape to Tape Connector Connects tape sections		
MACH STATE OF THE	T24-TI-WT	White	Tape to Tape T Connector Connects tape sections		
The same of the sa	T24-XI-WT	White	Tape to Tape X Connector Connects power feed to tape section		
HAC	T24-LI-WT	White	Tape to Tape L Connector Connects tape sections		
	T24-FF-WT	White	Joiner Cable Extender Connects joiner cable to joiner cable, female on both sides		
	T24-Y-WT T24-Y-BK	White Black	Flex Tape to Tape Y Connector Connects tape sections		
	T24-X-WT T24-X-BK	White Black	Flex Tape to Tape X Connector Connects tape sections		
	T24-IC-002 T24-IC-006 T24-IC-012 T24-IC-036 T24-IC-072 T24-IC-144 T24-IC-240	WT White BK Black	In Wall Rated Joiner Cable Connects tape sections, 2 male ends	2 in 6 in 1 ft 3 ft 6 ft 12 ft 20 ft	Example: T24-IC-002-WT
	T24-EX3-072 T24-EX3-144 T24-EX3-240 T24-EX3-1200	WT White BK Black	In Wall Rated Extension Cable Extends distance between a hard wire power supply or a wiring box to a tape section	6 ft 12 ft 20 ft 100 ft	Example: T24-EX3-072-WT

LED Controller / Power Supplies / User Interface Controller (REQUIRED)

LED Controller	MODEL	Input	Output	Dimension	
	CTR-WDMX-3CH	3 X 24VDC 96W or 1 X 24VDC 300W	3 X 24VDC 96W	7%"x3%"x1 ¹³ /16"	UL Listed Class 2 Output 3 DMX/RDM Individual Addressable Output Channels DMX Port RJ45/XLR 3 Pins / Phoenix Connector Support both RGBWW / Tunable White Wireless interface with WAC mobile app and cloud
	Inlcudes: 3 pcs T24-EX	3-072-WT			access control
Power Supplies	MODEL	Input	Output	Dimension	
The state of the s	PS-24DC-U96R-S6	120-277VAC	24VDC, 96W	7 %=" x 3 %=" x 1 ¹³ /16"	UL Listed Class 2 Output 5 Years Warranty Output 6' lead wires
	PS-24DC-U300R	120-277VAC	24VDC, 300W	11 %="x 5 ½="x 1 ½="	300W Output UL Listed, Class P, Type HL 5 Year Warranty Input 6', Output 3' lead wires
User Interface Controller	MODEL	Input	Output	Dimension	
	LED-WCT-WT	120-230VAC	N/A	45%"x234"x15%"	Wallstation Multi-scene selection, Raise/Lower, dedicated Off button Suitable for standard single NEMA wall box Setup and configuration via WAC mobile application,

no physical adjustment needed

cUL listed

1800K-5000K CCT Adjustable LED Tape Light



POWER CONSUMPTION AND MAXIMUM RUN

Tape power consumption depends on the color and dimming level. A lookup table below shows an actual recorded data of maximum light output at particular CCT with 96W power supply. Due to power consumption variation, please consider to use 6 W/ft for layout planning to maximize CCT adjustable range.

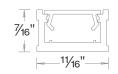
CCT (K)	Power (W)	Max Run (ft)	Lumen
1800	4.61	20	234
1900	5.65	16	296
2000	5.65	16	300
2100	5.64	17	302
2200	5.63	17	300
2300	5.62	17	301
2400	5.58	17	297
2500	4.93	19	261
2600	4.70	20	249
2700	4.70	20	251
2800	5.00	19	271
2900	5.26	18	289
3000	5.61	17	308
3100	5.65	17	313
3200	5.66	16	318
3300	5.57	17	314
3400	5.40	17	304
3500	5.64	17	319
3600	5.65	17	322
3700	5.65	17	322
3800	5.61	17	323
3900	5.64	17	325
4000	5.66	16	328
4100	5.64	17	325
4200	5.61	17	325
4300	5.62	17	326
4400	5.50	17	321
4500	5.33	18	311
4600	5.16	18	302
4700	4.99	19	291
4800	4.91	19	285
4900	4.77	20	277
5000	4.69	20	273

	DMX Value						
CH1: 1800K	CH2: 2700K	CH3: 5000K	CH4: 18/27/50				
255	0	0	255				
253	60	0	255				
196	110	0	255				
152	152	0	255				
110	196	0	255				
82	228	0	255				
55	255	0	255				
17	255	0	255				
5	255	0	255				
0	255	0	255				
0	255	21	255				
0	255	35	255				
0	253	60	255				
0	236	77	255				
0	218	93	255				
0	194	115	255				
0	170	137	255				
0	162	145	255				
0	153	153	255				
0	145	162	255				
0	137	170	255				
0	110	198	255				
0	100	211	255				
0	86	225	255				
0	71	241	255				
0	60	253	255				
0	50	255	255				
0	40	255	255				
0	30	255	255				
0	21	255	255				
0	16	255	255				
0	9	255	255				
0	0	255	255				
		-55	-55				

1800K-5000K CCT Adjustable LED Tape Light









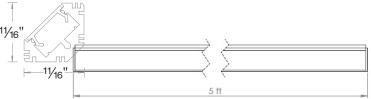
Aluminum Channel Additional End Caps

LED-T-CH 5 feet LED-T-CH-EC 2 pcs

LED-T-CH1 5 feet Deep Aluminum Channel LED-T-CH1-EC Additional End Cap 2 pcs

Diffuses light from InvisiLED® tape Includes a diffuser, two end caps, and five screws Eliminates visible hot spots Includes a diffuser, two end caps, and five screws





45° Angled Aluminum Channel **Additional End Caps**

LED-T-CH2 5 feet LED-T-CH2-EC 2 pcs

Includes a diffuser, two end caps, and five screws



LED-T-CH3-FL LED-T-CH1-EC

5 feet 2 pcs

Eliminates visible hot spots / 54° beam angles





Deep Aluminum Channel -Spot 9° Beam Angle. Additional End Cap

LED-T-CH3-SP 5 feet LED-T-CH1-EC 2 pcs

Eliminates visible hot spots / 9° beam angles

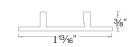




LED-T-CH3-WF 5 feet LED-T-CH1-EC 2 pcs

Eliminates visible hot spots / 84° beam angles



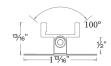


Fixed Angle Channel Clip

LED-T-CL3-PT

Includes 2 pieces, 4 screws. Use to mount Aluminum Channel





Adjustable Channel Clip

LED-T-CL2-PT

Deep Aluminum Channel, 45° Angled Aluminum Channel







Aluminum Retrofit Channel

LED-T-RC

3 feet

Plastic Mounting Clip

T24-CT-CL1

Clear

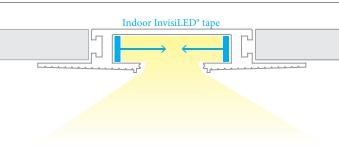
For installation on non-flat surfaces Includes: 10 pcs plastic mounting clips and 10 pcs screws



1800K-5000K CCT Adjustable LED Tape Light



Installs within 5/8" drywall depth
Linear channel can be field cut
Accommodates either one or two runs of InvisiLED® indoor tape
Includes a translucent white acrylic diffuser
Dense foam insert to be removed in installation after spackling

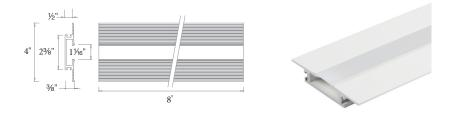


8ft Linear Channel

LED-T-RCH1-WT

Includes: 1 diffuser

8 perforated metal sheets



Power Feed

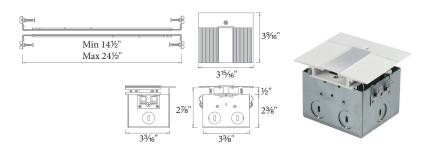
LED-T-RBOX1-WT

The end cap may be placed on either side

Hanger bars may be installed on any side of the wiring box

Kit includes: 1 wiring box

- 2 hanger bars
- 4 five-pin InvisiLED® adapters
- 2 end cap
- 1 diffuser
- 2 channel connector
- 1 counter sink drill bit
- 1 drill bit
- 1 installation tool



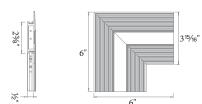
Lateral Corner

LED-T-CTC1-WT

Includes: Diffuser

2 channel connectors

2 perforated metal sheets





Perpendicular Corner

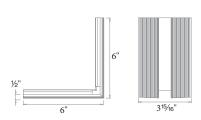
LED-T-WTC1-WT

Transitions between walls or wall to ceiling

Includes: Diffuser

2 channel connectors

2 perforated metal sheets





Outside Corner

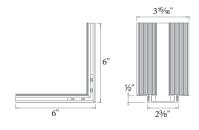
LED-T-WTW1-WT

Transitions around columns, bump outs, or soffits

Includes: Diffuser

2 channel connectors

2 perforated metal sheets






1800K-5000K CCT Adjustable LED Tape Light





8ft Linear Channel LED-T-RCH2-\

Includes: 8 perforated metal sheets 2 channel connectors



Power feed **LED-T-RBOX2-WT**

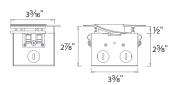
The end cap may be placed on either side Hanger bars may be installed on any side of the wiring box

Includes: 1 wiring box
2 hanger bars
2 five-pin InvisiLED® adapte

2 five-pin InvisiLED® adapters 2 end caps (left and right)









Indirect Recessed Channel



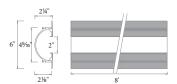
Linear channel can be field cut

Accommodates up to four runs of InvisiLED® indoor tape

Dense foam insert to be removed in installation after spackling

Allows option to use different color InvisiLED® in one channel

and switch them separately





8ft Linear Channel LED-T-RCH3-WT

Includes: 10 perforated metal sheets 2 channel connectors

Power feed **LED-T-RBOX3-WT**

The end cap may be placed on either side

Hanger bars may be installed on any side of the wiring box

Includes: 1 wiring box 2 hanger bars

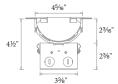
4 five-pin InvisiLED® adapters 1 end cap

Min 14½"

Max 24½"

viring box 2 channel connectors 1 counter sink drill bit





515/16



1 drill bit